



STERRAD™ 100NX





Productive

REDUCES WORKFLOW INTERRUPTIONS



Connected

ENHANCES COMPLIANCE AUTOMATICALLY*



Easy

DESIGNED WITH SIMPLICITY IN MIND TO REDUCE THE POTENTIAL FOR HUMAN ERROR

Installation and Electrical Requirements

HEAT GENERATION	Idle: 4574 BTU/hour Maximum: 6187 BTU/hour
ELECTRICAL POWER SPECIFICATIONS	 US/Canada: 208 VAC, 60 Hz, NEMA L21-30 5-wire grounding twist-lock outlet attached to a dedicated 30-amp, 3-phase wye configuration circuit with separate neutral and ground conductors
	 International: 380-415 VAC, 50/60 Hz, 5-wire grounding outlet attached to a dedicated 30-amp, 3-phase wye configuration circuit with separate neutral and ground conductors
	 Japan: 200 VAC, 50/60 Hz: 4-wire grounding outlet attached to a dedicated 30-amp, 3-phase delta configuration with separate ground conductors
INSTALLATION SPACE REQUIREMENTS	In operation, the STERRAD 100NX™ System with ALLClear™ Technology should not be placed closer than 50.8 mm from the rear wall. The power receptacle should be positioned 30.5 to 61 cm above the floor. For recessed systems, a clearance of 25 mm from the top of the system and 45 mm on each side of the system is required.
SERVICE SPACE REQUIREMENTS	Service access requires a minimum clearance of 610 mm above the top and approximately 991 mm in on all sides of the system (can be less if the system can be moved for servicing).

Operational Environment

TEMPERATURE	18°C - 35°C
HUMIDITY	10% - 85% RH (non-condensing)

Networking and Data Recording

SYSTEM PERFORMANCE DATA AND REPORTS	Cycle history, full 1-second data files, and reports available via ASP ACCESS™ Technology
NETWORK CONNECTIVITY	Communication protocol for Instrument Tracking Systems (ITS) available via ASP ACCESS™ Technology
DATA RECORDING	 Electronic data storage up to 200 cycles Internal printer for manual recordkeeping Full electronic cycle data and reports via ASP ACCESS™ Technology

System Ordering Information

CODE	PRODUCT DESCRIPTION
10104-005	STERRAD™ 100NX Sterilization System with ALLClear™ Technology, single-door unit, STANDARD & FLEX cycles, includes installation
10104-006	STERRAD™ 100NX Sterilization System with ALLClear™ Technology, double-door unit, STANDARD & FLEX cycles, includes installation
10104-007	STERRAD™ 100NX Sterilization System with ALLClear™ Technology, single-door unit, STANDARD, FLEX and DUO cycles, includes installation
10104-008	STERRAD™ 100NX Sterilization System with ALLClear™ Technology, double-door unit, STANDARD, FLEX and DUO cycles, includes installation
10144	STERRAD™ 100NXSystem Cassette (2 cassettes/case)
20227	Cassette Disposal Box (10 boxes/case)
10135	STERRAD™ 100NX System EXPRESS Cycle Kit
10137	STERRAD™ 100NX System DUO Cycle Kit
10305	Thermal Printer Paper (12 rolls/case)
113617-01	STERRAD™ Systems Bar Code Scanner Kit







Cycle Specifications*

CYCLES	Standard: sterilizes most general surgical instruments Flex: sterilizes up to 2 single-channel flexible endoscopes Express: sterilizes da Vinci® 3-D endoscopes and other delicate instruments without lumens Duo: sterilizes cameras and up to 2 single-channel flexible endoscopes
TIME	Standard: 47 minutes Flex: 42 minutes Express: 24 minutes Duo: 60 minutes
LUMEN CLAIMS	Standard: diameter: ≥0.7 mm; length: ≤500 mm Flex: diameter: ≥1 mm; length: ≤850 mm Express: nonlumen sterilization only Duo: diameter: ≥1 mm; length: ≤875 mm

Technical Specifications

CYCLE TEMPERATURE	47°C-56°C
STERILANT	Hydrogen peroxide
STERILANT DELIVERY	Delivered in closed system in cassettes with automatic detection of expiration date: Standard/Express/Flex: 10.8 mL per cycle (double kill) (2 ampules, each ampule is 5.4 mL) Duo: 3.1 mL per cycle
USED CASSETTE DISPOSAL	Automatic and touchless ejection into cassette disposal container
PEROXIDE RESIDUAL BREAKDOWN	Gas plasma technology breaks down $\mathrm{H_2O_2}$ to safe elements of water and oxygen
CONFIGURATIONS	Single and double doors
SYSTEM DIMENSIONS (MAXIMUM)	Height: 1800 mm Width: 775 mm Depth: single door: 1055 mm; double door: 1095 mm
CHAMBER TOTAL VOLUME	152 L
CHAMBER DIMENSIONS	Height: 410 mm Width: 510 mm Depth: 735 mm
CHAMBER SHAPE	Rectangular
SHELF INFO	Two-tiered shelf: Width: 444 mm Depth: 643 mm
MOBILITY	4 casters (2 locking)
SYSTEM WEIGHT	1 door: 382 kg 2 door: 408 kg
USER INTERFACE	Touchscreen technology: projected capacitive touch Resolution: 800 x 600 pixels
SUPPORTED USB DEVICES	Barcode reader External drives: USB that allows data upload and download External printer connection (PCL3 compatible or equivalent)
STANDARDS/COMPLIANCE	ISO 14937

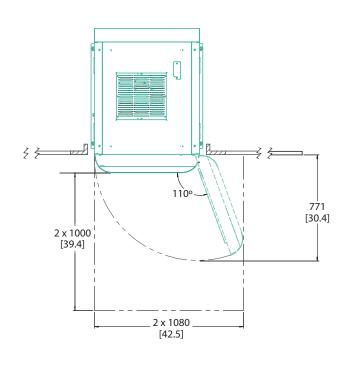
^{*}Always refer to the STERRAD[™] Sterility Guide (www.sterradsterilityguide.com) for the latest updates on instruments' validations and cycles and systems' compatibility.

Sterilization Specifications

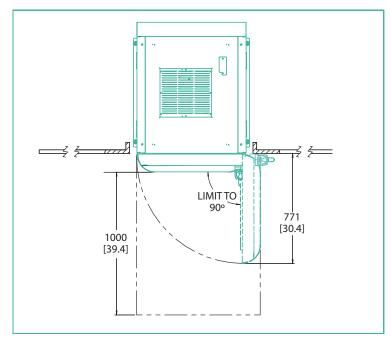
STERILIZATION PROCESS	Terminal-sterilization, double-kill cycle to provide a Sterility Assurance Level (SAL) of 10 ⁻⁶ ; 2 injections and identical plasma phases
DELIVERED STERILANT CONCENTRATION	58%-59.6%
STERILIZATION CYCLE MONITORING	Critical system parameters monitored with on-board sensors, biological indicators, and chemical indicators; IMS (independent monitoring system) available
H ₂ O ₂ CONCENTRATION CONTINUOUS MONITORING	Monitoring using UV sensor within the chamber

For more information



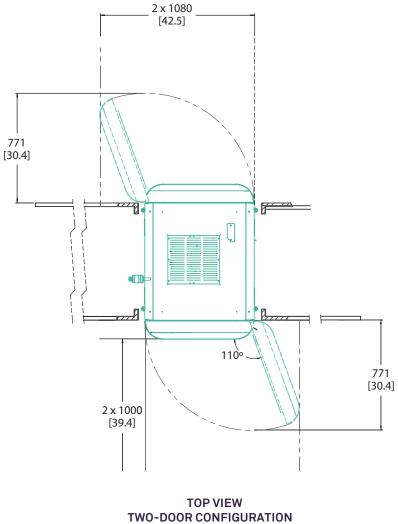


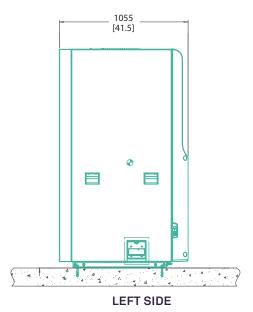
TOP VIEWS ONE-DOOR CONFIGURATION

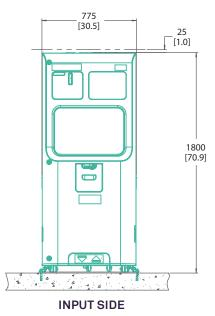


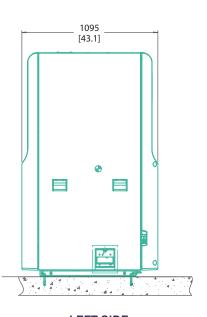
LEGEND

Millimeters [Inches]



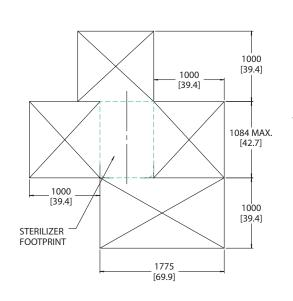




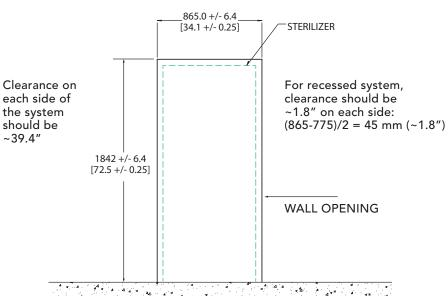


SYSTEM LAYOUT **ONE-DOOR CONFIGURATION**

LEFT SIDE SYSTEM LAYOUT **TWO-DOOR CONFIGURATION**








IN-WALL INSTALLATION INPUT OR OUTPUT SIDE









asp.com



ASP International GmbH, Zug Branch Bahnhofstrasse 2, Zug 6300, Switzerland ©ASP 2021. All Rights Reserved.





EC REP ASP, The Netherlands BV BIC 1, 5657 BX Eindhoven, The Netherlands